

JADE KNICCED HAC



Ave Kniccev Hac





Materials

100g of Jade yarn by Knitting Fever (shade #5 shown) US 8 circular needle (or size needed to obtain gauge)

Gauge

Approx. 16 sts per 4 in/10 cm in pattern.

Credits & Acknowledgements

garment design & photography by Nancy Nagle of Nangellini Designs

Instructions

SPECIAL STITCHES

RAISED RIBBING: Round 1: k5, p1, repeat around

> Round 2: p1, (k3, p3) repeat around to last 5 sts, ending

> > with k₃, p₂

SET UP

CO 80 sts (or any even number to fit your head) place marker and join as you begin first round.

Round 1: *k1, p1*, repeat * - * all the way around

Round 2 - Round 10: Repeat Round 1

Move stitch marker 1 stitch to the left by removing marker, K 1 st and replace marker.

Round 11: *K1, kfb*, repeat * - * all the way around.

This increases stitch count from 80 to 120.

Round 12: *k5, p1*, repeat * - * all the way around

Round 13: p1, *k3, p3*, repeat * - * to the last 5 stitches, ending

with k₃, p₂

Repeat Rounds 12 & 13 for approximately 4 inches ending with Round 13.

Decrease top of hat:

You may find it helpful to place st markers between each decreased section. Every four ribs will be a decrease section. You will have 5 sections.

Round 1: *K5 p1 k3 ssk p1 k2tog k3 p1 k5 p1* 5 times (22sts per section)

Round 2: *P1 k3 p3 k3 p1 k3 p3 k3 p2 * 5 times

Round 3: *K5 p1 k2 ssk p1 k2tog k2 p1 k5 p1 * 5 times (20sts per section) Round 4: *p1 k3 p3 k2 p1 k2 p3 k3 p2* 5 times (20sts per section) Round 5: *K5 p1 k1 ssk p1 k2tog k1 p1 k5 p1* 5 times (18sts per section)

Round 6: *p1 k3 p9 k3 p2* 5 times (18sts per section)

Round 7: *K5 p1 ssk p1 k2tog p1 k5 p1* 5 times (16sts per section)

Round 8: *P1 k3 p7 k3 p2* 5 times (16sts per section)

Round 9: * k5 ssk p1 k2tog k5 p1* 5 times (14sts per section) *P1 k3 p5 k3 p2* 5 times (14sts per section) Round 10:

Round 11: *K4 ssk p1 k2tog k4 p1* 5 times (12sts per section) Round 12: *P1 k3 p3 k3 p2* 5 times (12sts per section)

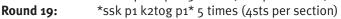
K3 ssk p1 k2tog k3 p1 5 times (10sts per section) Round 13:

Round 14: *P1 k3 p1 k3 p2* 5 times (10sts per section) Round 15: *K2 ssk p1 k2tog k2 p1* 5 times (8sts per section)

Round 16: *p1 k2 p1 k2 p2* 5 times (8sts per section)

Round 17: *K1 ssk p1 k2tog k1 p1* 5 times (6sts per section)

Round 18: *P1 k1 p1 k1 p2* 5 times (6sts per section)





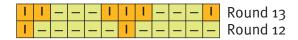
JADE KNICCED HAC



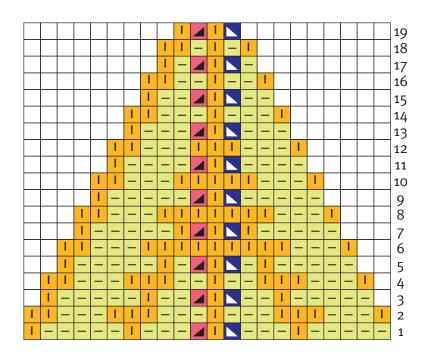
Instructions (continued)

Thread darning needle and thread through remaing stiches and back through first two again. Bring yarn to inside and darn in tail neatly to preserve reversibleness of hat.

BODY CHART



DECREASE CHART



Abbreviations

or K Knit or P Purl

Kfb Knit into front and back of stitch

St Stitch

PM Place Marker SM Slip Marker

or K2tog Knit 2 stitches together through front loop

or SSK Slip 1 knit-wise, slip 1 knit-wise; knit those two slipped stitches together